

Web Portal Development Cost Guide

Executive Summary & Quick Reference

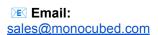
A comprehensive cost breakdown for business decision-makers based on 200+ web portals built

Portal Cost Overview

Portal	Cost Range	Timeline	Key Features
Complexity			
Simple Portals	Starts from	1-3 months	Basic informational site with minimal
	\$10,000		features
Moderate Portals	Starts from	4-6 months	Advanced functionalities, custom
	\$25,000		design, and integrations
Complex/Enterpri	Starts from	6-12+	Enterprise-level features, custom
se	\$50,000+	months	backend, high security

B2B Portal Types & Investment Ranges

Portal Type	Cost Range	Timeline	Key Features
Vendor/Supplier	\$40,000 -	4-7 months	Multi-user access, inventory tracking,
Portal	\$120,000		ERP integration
Employee/HR	\$30,000 -	3-6 months	SSO, document management,
Portal	\$100,000		role-based access





Partner Portal	\$40,000 -	4-6 months	Content management, system
	\$110,000		integration
Client Portal	\$35,000 -	3-5 months	Secure dashboards, project
	\$95,000		management integration

Average B2B Portal Development Cost: \$30,000 - \$150,000

B2C Portal Types & Investment Ranges

Portal Type	Cost Range	Timeline	Key Features
Customer Portal	\$15,000 -	2-4	Account management, support tickets,
	\$50,000	months	personalization
eCommerce Portal	\$50,000 -	5-8	Product catalogs, payment integration,
	\$200,000	months	mobile optimization
Healthcare Portal	\$40,000 -	4-6	HIPAA compliance, appointment
	\$120,000	months	booking, secure messaging
Educational Portal	\$30,000 -	3-6	Course delivery, user tracking,
(LMS)	\$100,000	months	certification features

Average B2C Portal Development Cost: \$8,500 - \$30,000+








8 Key Cost Impact Factors

1. Tech Stack Impact

Tech Stack	Cost Impact	Best For
Modern LAMP	Baseline cost	MVPs, internal portals, CMS-driven sites
JavaScript Stack (MEAN/MERN)	+10-20% over LAMP	Real-time dashboards, SaaS portals
Cloud Services	+20-35% over traditional stack	Scalable enterprise portals
Testing & QA Tools	+5-10% of total budget	Rapid prototypes and simple portals

2. Developer Experience & Rates

Experience	Hourly Rate	Project Efficiency	Total Cost Impact
Level			
Junior (1-3	Starts at	Longer timelines,	May cost more due to
years)	\$25/hour	potential rework	extended timeline
Mid-level (3-7	Starts at	Balanced speed and	Optimal cost-efficiency for
years)	\$30/hour	quality	most projects






Senior (7+	Starts at	Fast delivery, minimal	Higher hourly rate but often
years)	\$45/hour	rework	lower total cost

3. Geographic Location Impact

Region	Average Hourly Rate
North America	Starts at \$75/hour
Western Europe	Starts at \$60/hour
Eastern Europe	Starts at \$75/hour
Latin America	Starts at \$70/hour
Asia	Starts at \$35/hour

4. Development Team Cost Breakdown

Team Role	Key Responsibilities	Hourly Rate
UX/UI Designer	User research, wireframing, responsive design	Starts at \$30/hour
Frontend Developer	Building user-facing interface, performance tuning	Starts at \$35/hour
Backend Developer	Building APIs, data architecture, integrations	Starts at \$35/hour
QA Engineer	Manual and automated testing, bug tracking	Starts at \$30/hour
Project Manager	Planning, coordination, timeline management	Starts at \$40/hour



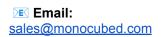


5. UX/UI Design Cost Breakdown

Design Requirement	Description	Estimated Cost
Al-Powered Personalization	Innovative layouts, chatbot UX, predictive flows	Starts at \$4,000
Mobile-First Responsive Design	Optimized performance across all devices	Starts at \$6,000
Accessibility Compliance	WCAG standards implementation	Starts at \$3,000
Advanced Analytics Integration	Behavioral tracking, heatmaps, A/B testing	Starts at \$4,500
Custom UX Research & Prototyping	User journey mapping, wireframes, testing	Starts at \$3,500
Microinteractions & UI Animations	Smooth transitions, hover effects	Starts at \$3,500

6. Major Integrations & Third-Party Costs

Integration Type	Development Cost	Annual Licensing	Complexity Impact
CRM Integration	\$5,000 - \$15,000	\$1,200 - \$3,600	2-3 weeks
(Salesforce, HubSpot)			development







Payment Gateway (Stripe,	\$3,000 - \$8,000	\$0 - \$500 +	1-2 weeks
PayPal)		transaction fees	development
ERP Systems (SAP, Oracle)	\$15,000 -	\$5,000 - \$25,000	4-8 weeks
	\$50,000		development
AI/ML Services (AWS AI,	\$10,000 -	\$2,400 - \$12,000	3-6 weeks
Google Cloud)	\$30,000		development

7. Ongoing Maintenance & Updates

Category	What It Covers	Estimated Cost
Security	Al threat detection, compliance monitoring, security updates	\$500 - \$1,200/month
Performance	Cloud hosting, API maintenance, database optimization	\$400 - \$1,000/month
AI Enhancements	Smart features, predictive UX, automated patching	\$1,000 - \$3,000/quarter
Testing & Backup	Penetration tests, intelligent backups	\$3,000 - \$10,000







Cost Optimization Strategies

Phased Development Approach

Phase	Description	Cost Range	Timeline	Team Size
Phase 1: MVP	Essential features: user	\$10,000 -	2-3 months	2-5 members
Launch	login, basic dashboard, key workflows	\$50,000		
Phase 2:	Advanced features:	Additional	3-6 months	Based on
Feature	analytics, integrations,	\$20,000 -	after launch	requirements
Enhancement	Al chatbots	\$50,000		

Potential Cost Reduction: 25-40% with strategic phased approach

Outsourcing Models Comparison

Model	Cost Range	Savings Potential	Best For
Offshore Agency	\$35,000 - \$80,000	40-60%	Full-stack expertise, timezone overlap
Nearshore Team	\$50,000 - \$100,000	30-50%	Better collaboration, solid communication
Hybrid Agency	\$60,000 - \$120,000	25-40%	Local strategy + offshore execution





Dedicated Remote	\$40,000 -	35-55%	Long-term projects, ongoing
Team	\$90,000		updates

Budget Planning Checklist

Before You Start:

- Define the portal's purpose and target users
- List must-have vs nice-to-have features
- Determine required integrations
- Set realistic timeline expectations
- Plan for ongoing maintenance costs

When Evaluating Quotes:

Compare total project cost, not just hourly rates Verify team experience with similar portals Check references and case studies Ensure fixed-price quotes to avoid overruns Include 3-6 months post-launch support

Key Takeaways

Cost Range: \$10,000 - \$500,000+ based on complexity and features Biggest Cost Drivers:

- Portal type and complexity
- Team location and experience
- Required integrations
- UX/UI design requirements

Best ROI Strategy: Start with an MVP, then enhance based on user feedback

Outsourcing Benefits: 30-60% cost savings with experienced teams

Hidden Costs to Consider:

- Maintenance: \$900-\$2,200/month
- Integration licensing fees
- Third-party service costs







Cost Reduction Potential: 25-40% savings with strategic planning

Next Steps

Ready to get a precise quote for your web portal project?

- Detailed cost breakdown for your specific requirements
- ✓ Technology stack recommendations
- Phased development planning
- Fixed-price project quotes

This guide is based on Monocubed's experience building 200+ web portals for enterprises and startups. All cost estimates are derived from real project data and current market rates.

Ready to Transform Your Business with a Custom Web Portal?

Get Your Personalized Quote Today

Don't let complex development decisions hold back your business growth. Our experienced team at Monocubed has successfully delivered 200+ web portals, and we're ready to bring your vision to life with precision, expertise, and cost-effectiveness.

Why Choose Monocubed?

- Proven Track Record 200+ successful web portal implementations
- Cost-Effective Solutions Save 25-40% with our strategic development approach
- **End-to-End Service** From concept to deployment and ongoing support
- Industry Expertise Specialized experience across B2B and B2C portal development
- ✓ **Agile Methodology** Flexible development process with regular updates and feedback loops



